# Mechanism of the Permanganate Oxidation of Unsaturated Compounds. Part VI.<sup>†</sup> Kinetic Investigation of the Oxidation of Methylmaleic Acid, Methylfumaric Acid, and Dimethylmaleic Acid

By Miklós Jáky and László I. Simándi,\* Central Research Institute for Chemistry, Hungarian Academy of Sciences, 1025 Budapest, Pusztaszeri út 57-69, Hungary

The kinetics of the permanganate oxidation of methylmaleic (MMA), methylfumaric (MFA), and dimethylmaleic (DMA) acids have been studied by the stopped-flow technique in aqueous solution between pH 0.0 and 5.0. Manganese(III) has been detected as a short-lived intermediate in all cases. The reactions are first order with respect to both  $MnO_4^-$  and the substrate. The second-order rate constant depends strongly on the pH. The rate of interconversions of the acid, the mono-, and the di-anion is much higher than the rate of oxidation. The rate constants are, in the above order (at 25 °C, in dm<sup>3</sup> mol<sup>-1</sup> s<sup>-1</sup>): 150, 660, and 310 (MMA); 1 240, 370, and 98 (MFA); 240, 90, and 54 (DMA). Low activation enthalpies and high negative activation entropies are observed in all cases. The rate-determining step is the cis-attack of permanganate on the double bond, resulting in the formation of a short-lived, undetectable cyclic hypomanganate ( $MnO_4^{3-}$ ) ester. The relative reactivities reflect the influence of steric factors.

IN Parts III<sup>1</sup> and IV,<sup>2</sup> the kinetics and mechanism, as well as the short-lived intermediates of the permanganate oxidation of maleic and fumaric acids have been studied in acidic solution. As steric conditions play an important part in the oxidation of maleic and fumaric species,<sup>2</sup> the effect of methyl substitution may provide further insight into the nature of the factors governing the relative reactivities of olefinic substances towards permanganate. Therefore, we have studied the kinetics and mechanism of the oxidation of methylmaleic acid (MMA), methylfumaric acid (MFA), and dimethylmaleic acid (DMA) in acidic solution by the stopped-flow technique.3

## RESULTS AND DISCUSSION

Stoicheiometry.-The titration of MMA, MFA, and DMA with permanganate in acidic solutions gives a drawn out end-point, because, although the reaction with the double bond is rapid, the products of primary oxidation react but slowly with the oxidant. The results of direct and reverse titrations are summarised in Table The data warrant the conclusion that DMA con-1. sumes 8, and MMA and MFA 10 oxidation equivalents, up to the point where the reaction practically stops, *i.e.* no further change occurs within *ca*. 30 min. The results in Table 1 are consistent with stoicheiometric equations (1) and (2), in agreement with previous findings.<sup>4</sup> Besides CO<sub>2</sub>, acetic acid is the sole end-product in line with

† Part V, L. I. Simándi and M. Jáky, J.C.S. Perkin II, 1973, 1861.

the fact that it is oxidised by permanganate very slowly both in acidic and neutral media.

$$5HO_2CC(CH_3)=C(CH_3)CO_2H + 8MnO_4^- + 24H^+ \longrightarrow 10CH_3CO_2H + 10CO_2 + 8Mn^{2+} + 12H_2O$$
 (1)

$$\begin{array}{r} HO_{2}CC(CH_{3})=CHCO_{2}H+2MnO_{4}^{-}+6H^{+}\longrightarrow\\ CH_{3}CO_{2}H+3CO_{2}+2Mn^{2+}+4H_{2}O \quad (2) \end{array}$$

### TABLE 1

## Titration of DMA, MMA, and MFA with permanganate Oxidation equivalents

Substrate	consumed *		
	(1)	(2)	(3)
Dimethylmaleic acid	7.4	7.8	8.6
Methylmaleic acid	9.2	9.6	9.6
Methylfumaric acid	9.0	9.8	10.4

\* (1) Direct titration in 10%  $H_2SO_4$  (end-point: the colour of  $MnO_4^-$  persists for 1 min). (2) Reaction with excess of  $MnO_4^-$  in 6%  $H_2SO_4$  for 30 min; excess of oxalic acid added and titrated with  $MnO_4^-$ . (3) Substrate neutralised with  $Na_2CO_3$ , reaction with excess of  $MnO_4^-$  for 15 min; excess of oxalic acid added and titrated with MnO<sub>4</sub>- after acidification.

Intermediates.—As described earlier in detail,<sup>5</sup> the known u.v.-visible spectra of manganese species between the oxidation states +7 and +2 permit the detection of short-lived intermediates by recording the stopped-flow traces of the reaction at various wavelengths between 200 and 800 nm. We have found that at 260 nm and in its immediate vicinity, the stopped-flow traces clearly show the accumulation and decay of an intermediate. In the presence of a five-fold excess of pyrophosphate over  $MnO_4^-$  with other things being equal, the transmission

 L. I. Simándi, Magyar Kém. Folyóirat, 1969, 75, 269.
R. Kuhn, A. Winsterstein, and L. Karlowitz, Helv. Chim. Acta, 1929, **12**, 64.

M. Jáky and L. I. Simándi, J.C.S. Perkin II, 1972, 1481.

<sup>&</sup>lt;sup>1</sup> Part III, M. Jáky, L. I. Simándi, L. Maros, and I. Molnár-Perl, J.C.S. Perkin II, 1973, 1565.

<sup>&</sup>lt;sup>2</sup> Part IV, L. I. Simándi and M. Jáky, J.C.S. Perkin II, 1973, 1856.

minimum practically disappears as the decay of the intermediate becomes very slow. In view of the fact that the molar absorbance of manganese(III) exceeds that of  $MnO_4^-$  in the above region, the short-lived intermediate can be identified as manganese(III). Since complex formation with pyrophosphate is known to convert manganese(III) into a relatively unreactive oxidant, it behaves as a stable product on the time scale of the stopped-flow experiment. Evidence against the accumulation of manganese(v) as an intermediate is provided by the absence of traces passing through a transmission minimum around 700 nm, where hypomanganate,  $(MnO_4^{3-})$ ,<sup>6</sup> and very probably its esters, are known to have a strong absorption maximum.

Recently, Lee and Brownridge 7 claimed to have detected a relatively stable hypomanganate ester in the oxidation of trans-cinnamic acid by acidic permanganate. Their conclusion is based on the appearance of a transient minimum on the transmission versus time curve recorded at 415 nm. We observed similar minima for the substrates studied in this work, which, however, did not appear in the presence of pyrophosphate. Consequently, this intermediate is formed from manganese(III), probably via the known disproportionation 6,8 into manganese-(II) and -(IV). Thus, the 415 nm intermediate is apparently some kind of soluble manganese(IV) which is reduced before being precipitated as MnO<sub>2</sub>.

In order to identify the organic intermediates formed as a result of the Mn<sup>VII</sup> --> Mn<sup>III</sup> process, the reactions were performed in the presence of pyrophosphate and quenched with sulphite, which reacts very rapidly with both the manganese(III)-pyrophosphate complex and the residual  $MnO_4^-$ . Utilising the kinetic results (see later), the time of quenching was selected so that ca. 95% of the  $MnO_4^{-}$  added were converted to manganese(III). In the quenched solutions of all three substrates we have detected pyruvic acid (strongly positive test with sodium nitroprusside).<sup>9</sup> In the case of MMA, four different test reactions for glyoxylic acid (with 2,7-dihydroxynaphthalene, pyrogallolcarboxylic acid, phenylhydrazine, and  $\beta,\beta'$ -binaphthol) <sup>9</sup> gave strongly positive results, whereas for MFA the test was negative or very weakly positive. We have measured the amount of CO<sub>2</sub> accompanying the  $Mn^{VII} \longrightarrow Mn^{III}$  process; the results are given in Table 2.

#### TABLE 2

Amount of CO<sub>2</sub> evolved from solutions quenched with sulphite

	CO <sub>2</sub> (mol per mol MnO <sub>4</sub> )
DMA MMA MFA	$1.00 \pm 0.02 \\ 0.56 \pm 0.06 \\ 1.48 \pm 0.08$

Acid Dissociation Constants .- The stepwise dissociation constants have been determined by pH-metric

<sup>6</sup> R. Stewart, 'Oxidation by Permanganate,' in 'Oxidation in Organic Chemistry,' ed. K. B. Wiberg, Academic Press, New York and London, 1965. <sup>7</sup> D. G. Lee and J. R. Brownridge, J. Amer. Chem. Soc., 1973,

95, 3033; 1974, 96, 5517.

titration as described earlier.<sup>2</sup> The pK values obtained are listed in Table 3.

.1	ABLE 3		
pK Values at 25	°C (ionic	strength 1.5M	i)
	$\mathbf{p}K_1$	$pK_2$	
DMA	3.97	5.25	
MMA	2.07	5.07	
MFA	2.72	4.17	
Estimated accu	aracy $\pm 0.4$	05  pK units.	

Kinetic Measurements.—Owing to the rapidity of the reactions studied, the kinetic measurements have been performed by the stopped-flow technique. The disappearance of permanganate was followed at 540 nm. The ionic strength was maintained at 1.5M with added NaClO<sub>4</sub>. The pH was varied between 0.0 and ca. 5.7, depending on the substrate.

In the presence of at least a 10-fold excess of DMA, MMA, or MFA, the disappearance of  $MnO_4^-$  obeys a firstorder rate law, *i.e.* the plot of log  $(A - A_{\infty})$  against time gives excellent straight lines. The slopes observed in the presence and absence of pyrophosphate are identical, indicating that the Guyard reaction <sup>6</sup> occurring between  $MnO_4^-$  and manganese(II) when the latter is present plays no role under these conditions. In other words, manganese(II) does not appear in the system before all the permanganate is consumed. At a given pH, the pseudofirst-order rate constant is proportional to the substrate concentration (Figure 1). The kinetic equation for the

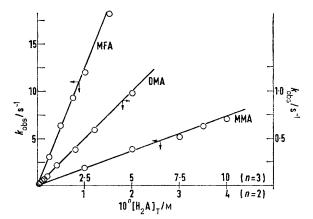


FIGURE 1 Pseudo-first-order rate constant versus the overall substrate concentration (t 25 °C; ionic strength 1.5m; pH 3.63 for DMA, and 0.88 for MMA and MFA)

oxidation of all three substrates can thus be given by equation (3), where  $[H_2A]_T$  is the overall substrate concentration. The observed second-order rate constant k

$$-d[MnO_4^-]/dt = k_{obs}[MnO_4^-] = k[H_2A]_T[MnO_4^-]$$
(3)

shows a pronounced pH-dependence with all three substrates, as illustrated in Figure 2. The kinetic be-

<sup>8</sup> W. A. Waters and J. S. Littler, 'Oxidation by Vanadium(v), Cobalt(III), and Manganese(III)' in 'Oxidation in Organic Chemistry, ed. K. B. Wiberg, Academic Press, New York and Iondon, 1965.
F. Feigl, 'Spot Tests in Organic Analysis,' Elsevier, London

and New York, 1956.

haviour described is consistent with a common mechanism in which the rate-determining step is a bimolecular reaction between  $MnO_4^-$  and any of the three possible species involved in the dissociation equilibria of the diacid type substrates [equation (4)]. If one assumes that the dissociation equilibria are attained much faster

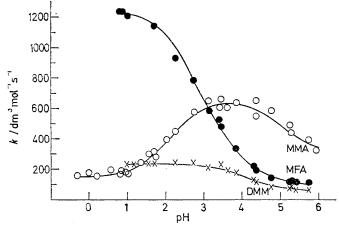


FIGURE 2 pH-Dependence of the second-order rate constant k (t 25 °C; ionic strength 1.5M)

than the rate of the reaction with permanganate, k can be written as in equation (5),<sup>2</sup> where  $a_{\rm H}$  is the hydrogen ion activity.

$$MnO_{4}^{-} + HA^{-} \xrightarrow{k_{1}} X_{2} \qquad (4)$$
$$A^{2-} \xrightarrow{k_{2}} X_{3}$$
$$k = \frac{k_{1}a_{H}^{2} + k_{2}K_{1}a_{H} + k_{3}K_{1}K_{2}}{K_{1}K_{2} + K_{1}a_{H} + a_{H}^{2}} \qquad (5)$$

In order to determine the individual rate constants  $k_1 - k_3$ , referring to species  $H_2A$ ,  $HA^-$ , and  $A^{2-}$ , respectively, equation (5) was fitted to the experimental k versus pH curve, using a computer program based on a 'steepest descent' type gradient method. In the procedure, the values of the acid dissociation constants  $K_1$  and  $K_2$  were those obtained by pH-metric titration. Rapid convergence was obtained in all cases. The resolved rate constants are listed in Table 4. The solid lines in Figure 2 represent the curves calculated with the resolved constants.

1

#### TABLE 4

Resolved second-order rate constants <sup>a</sup> (dm<sup>3</sup> mol<sup>-1</sup> s<sup>-1</sup>) at 25 °C; ionic strength 1.5M

		Ç		
Substrate	$k_1$	$k_2$	$k_3$	Ref.
Methylfumaric acid	1 240	370	98	This work
Methylmaleic acid	150	660	310	This work
Dimethylmaleic acid	240	90	<b>54</b>	This work
Fumaric acid	$15\ 000$	3 000	1 180	<b>2</b>
Maleic acid	1 080	1 880	1 000	<b>2</b>

a	Estimated	accuracy	$\pm 8\%$ .
---	-----------	----------	-------------

The activation parameters have been determined in the temperature range 11-40 °C at pH values that ensure unequivocal assignment to a given rate constant without determination of the temperature dependence of the acid dissociation constants. The results obtained are listed in Table 5.

TABLE 5
Arrhenius parameters $^{a}$ for the permanganate oxidation
of MFA, MMA, and DMA

	$\Delta H^{\ddagger}/$	$\Delta S^{\ddagger}/$
	kJ mol <sup>-1</sup>	J mol <sup>-1</sup> K <sup>-1</sup>
Methylfumaric acid (pH 0.81)	17.6	-128
Methylfumarate(2-) (pH 5.42)	19.7	-141
Methylmaleic acid (pH 0.0)	15.0	-153
$\begin{array}{c} \text{Methylmaleate}(1-) \\ \text{(pH 3.6)} \end{array}$	18.4	-130
Dimethylmaleic acid (pH 1.56)	15.5	-148

<sup>*a*</sup> Estimated accuracy  $\pm 10\%$ .

The effect of the ionic strength has been examined at pH values ensuring the predominance of the  $H_2A$  or  $A^{2-}$  species. Upon decreasing the ionic strength from 1.5 to 0.1M,  $k_1$  remains practically constant, whereas  $k_3$  drops to about one half of its original value for all three substrates. This behaviour is consistent with the participation of two negatively charged species in the rate-determining step in the case of  $A^{2-}$  [cf. equation (4)]. As expected, the reaction of the neutral  $H_2A$  is not susceptible to changes in the ionic strength of the medium.

In principle, the rate-determining step (4) may be followed by the fast reaction of a second  $MnO_4^-$  ion with the intermediate X. This would lead to the same kinetic equation (3), with the only difference that the observed second-order rate constant k would include a factor of 2 *i.e.* k = 2k', where k' should be assigned to steps (4). In order to elucidate this point, kinetic measurements have been performed at a  $[MnO_4^-]$ :  $[H_2A]_T$  ratio of 1 : 1, under otherwise identical conditions. In these circumstances the involvement of the factor of 2 strongly influences the form of the integrated rate equation, depending on whether the reactants are consumed in a 1:1 or a 2:1ratio. Linear transformation of the rate data was only possible if this ratio was assumed to be 1:1, i.e. if integrated rate equation (6) was used. The value of kderived from this plot was identical with that obtained from the kinetic data at the same pH and ionic strength

$$[MnO_4^{-}]^{-1} - [MnO_4^{-}]_0^{-1} = kt$$
 (6)

but in the presence of a 10-fold excess of  $H_2A$ . Thus the rate-determining step (4) is *not* followed by the fast reaction of a second  $MnO_4^-$  ion.

In order to obtain information on the fate of the manganese(III) intermediate, we have performed the following experiments.

(1) The pyrophosphate complex of manganese(III) does not oxidise the substrates used, as shown by spectro-photometric measurements. The same has been demonstrated for the aquomanganese(III) species in strong acid.

Consequently, the decay of manganese(III) must be due to its reaction with the organic intermediate(s). It should be noted that this decay does not reach any significant extent before the complete disappearance of  $MnO_4^-$ . This fact is important because it eliminates the Guyard reaction occurring between  $MnO_4^-$  and manganese(II), which could influence the kinetics of the main reaction (5).

(2) The disappearance of manganese(III) has been followed spectrophotometrically at 510 nm in separate experiments in the presence of pyrophosphate. The decay curve can be described by rate equation (7) where S is the organic intermediate attacked by  $Mn^{3+}$ . As the

$$-d[Mn^{3+}]/2dt = k_{Mn}[S][Mn^{3+}]$$
(7)

reactions of  $MnO_4^-$  and  $Mn^{3+}$  are much different in rate, it can be assumed that  $[S]_0 = [Mn^{3+}]_0 = [MnO_4^-]_0$ , and therefore, equation (7) integrates to (8) if we assume that S and  $Mn^{3+}$  are consumed in a 1:2 ratio, as often observed for manganese(III) oxidations.<sup>9</sup> In equation (8) A and  $A_0$  are the absorbance of the solution at times t and

$$k_{\rm Mn}t = \frac{2.303}{[{\rm MnO_4}^-]_0}\log\frac{A+A_0}{2A} \tag{8}$$

zero, respectively. As the intermediates X may be cleaved in more than one way to yield manganese(III) and organic fragments (see later), equation (7) is approximate because it implies a single oxidisable organic fragment. In spite of this, equation (7) provides useful information when the values of  $k_{\rm Mn}$  are compared with the rate constants obtained from kinetic runs with manganese(III) and pyruvic or glyoxylic acid, which have been identified as intermediates of the reactions with permanganate. The values for  $k_{\rm Mn}$  are listed in Table 6 together with the

TAI	BLE	6
IAI	3LE	U

Values of  $k_{\rm Mn}$  (dm<sup>3</sup> mol<sup>-1</sup> s<sup>-1</sup>) determined from equation (8)  $[S]_0 = [Mn^{3+}]_0 = 1.5 \times 10^{-3}$ M;  $[HClO_4] = 0.1$ M; [pyrophosphate] =  $7.5 \times 10^{-3}$ M; ionic strength 1.5M; t = 25 °C

Substrate	$k_{Mn}$
DMA	1.7
MMA	7.2
MFA	6.2
Glyoxylic acid "	3.7
Pyruvic acid "	1.1

 $^{\rm e}$  Pyrophosphatomanganese(111) prepared by reacting  ${\rm MnO_4^-}$  with manganese(11).

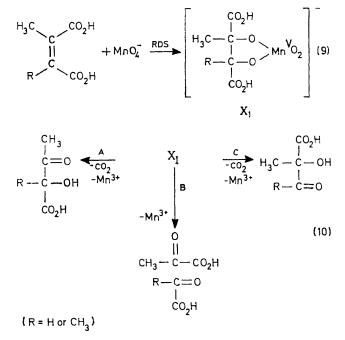
results for the oxidation of glyoxylic and pyruvic acid by pyrophosphatomanganese(III). The data clearly show that the disappearance of manganese(III), when formed as intermediate, is considerably faster than in the case of reactions with either pyruvic or glyoxylic acid under otherwise identical conditions. Consequently, the latter two cannot be the only organic intermediates with MMA and MFA. The intermediate formation of glyoxylic acid from DMA is excluded for structural reasons (see mechanism) but pyruvic acid is conceivable. However, the

<sup>10</sup> K. B. Wiberg and K. A. Saegebarth, J. Amer. Chem. Soc., 1957, **79**, 2822.

latter reacts by a factor of ca. 0.65 slower than the actual intermediates.

The present kinetic results are consistent with reaction mechanism (4), *i.e.* the rate-determining step is a bimolecular reaction between  $MnO_4^-$  and any of the substrate species which are in rapid acid-base type equilibrium with each other. No evidence has been found for either acid catalysis or autocatalysis.

As it is unreasonable to assume that more than two electrons would be transferred in one elementary step, it seems justified to assign the oxidation state of manganese in intermediates  $X_1 - X_3$  as +5, in line with earlier suggestions.<sup>1,2,7,10</sup> This intermediate, however, escapes detection by the stopped-flow technique, apparently, owing to its short life-time. The first detectable intermediate has been positively identified as a manganese(III) species, and this seems to be a characteristic feature of the permanganate oxidation of olefin and acetylene derivatives in acidic solutions.<sup>1,2,5,11</sup> According to the kinetic results, the rate-determining step (RDS) involves one molecule of each permanganate and the substrate. In view of this, the first step of the oxidation sequence can be written as equation (9). Similar steps are assumed for the other possible species involved in the acid-base equilibria. As manganese(v) cannot be detected by the stopped-flow technique, step (9) must be followed by (10)



in which manganese(III), the first detectable intermediate, is formed in a rapid two-electron process. By analogy to the behaviour of maleic and fumaric acid,<sup>1</sup> intermediate  $X_1$  may split in three ways, *viz.* at the C(1)-C(2), C(2)-C(3), and C(3)-C(4) bonds (paths A, B, and C, respectively). In two of these cases, oxidative decarboxylation occurs. The CO<sub>2</sub> evolution data in

<sup>11</sup> L. I. Simándi and M. Jáky, J.C.S. Perkin II, 1972, 2326; 1973, 1861.

## 1976

Table 2 show the involvement of paths A and C, although to different extents. The products of both A and C are susceptible to decarboxylation <sup>12</sup> under the conditions of  $CO_2$  determination (100 °C), which would tend to increase the amount of  $CO_2$  formed towards a maximum of 2 mol per mol  $MnO_4^-$ . The contribution of the individual paths cannot be assessed from the data but MMA seems to split predominantly at the C(2)-C(3) bond.

The relative values of rate constants  $k_1 - k_3$  resemble those observed in the case of maleic and fumaric acid. MFA (trans) is ca. 8 times more reactive than its ciscounterpart (MMA), apparently for the same steric reasons as for the oxidation of fumaric and maleic acid,<sup>2</sup> viz. rehybridisation at C(2) and C(3) upon cis-attack of  $MnO_4^-$  and the forced mutual approach of the cissubstituents. Similarly to maleic acid,  $k_2$  for MMA is greater than either  $k_1$  or  $k_3$ , which may be due to the lower steric hindrance to cis-attack of the planar hydrogen-bonded structure of the monoanion, in which the conditions for hydrogen bonding are more favourable than in the undissociated acid. In the dianion, the carboxylate groups would tend to avoid one another by turning about the C(1)-C(2) and C(3)-C(4) bonds and thus emerging from the plane of the molecule.

The relative values of the rate constants for MFA are apparently free of steric effects and reflect the trend expected from electrostatic considerations.

The introduction of a methyl substituent in all cases decreases the reactivity relative to the corresponding unsubstituted species; however, the extent of the effect depends on the charge and the configuration. A large decrease is observed for the *trans*-configuration (factors of 12, 8, and 12, respectively for  $k_1$ ,  $k_2$ , and  $k_3$ ), the effect being weaker for the *cis*-species (factors of 7, 2, and 3, in the above order). Although polar effects cannot be fully excluded, the drop of the reactivity upon methyl substitution seems to be due mainly to steric reasons. This is supported by the fact that various chloro- and bromoderivatives of maleic acid show slightly or much lower reactivities <sup>13</sup> than does MMA.

In general the rates of the reactions discussed seem to be entropy controlled, the apparent activation enthalpies never exceeding 20 kJ mol<sup>-1</sup>. This is a characteristic feature of the permanganate oxidation of unsaturated compounds. The formation of a five-membered cyclic intermediate (X<sub>1</sub>) implies that upon going to the transition state, the degree of ordering of the reactants greatly increases. Solvation effects probably also contribute to the entropy of activation; these become more important for the mono- and di-anions.

Work is in progress to study the effect of halogen substituents on the rate of permanganate oxidation.

### EXPERIMENTAL

Analytical grade chemicals were used throughout. Methylfumaric acid (Fluka), methylmaleic anhydride (Fluka), and dimethylmaleic anhydride (Fluka) were used without further purification. The anhydrides are completely hydrolysed in the acidic media used, as shown by their near-u.v. spectra.

The details of the pH-metric titrations and the stoppedflow kinetic measurements have been described elsewhere.<sup>2</sup>

The  $CO_2$  evolved during the  $MnO_4^- \longrightarrow Mn^{III}$  process was collected in a standard  $Ba(OH)_2$  solution covered with a pentane layer to avoid contact with the atmosphere. The vessel was first evacuated, then the reactants mixed and after 5 s enough FeCl<sub>2</sub> solution added to quench the manganese(III) formed. The aqueous solution was then boiled to transfer the  $CO_2$  formed to the  $Ba(OH)_2$  solution. All operations were performed in a closed system so that no gases could escape through the pentane layer.

We thank Professor F. Nagy for advice on programming and Mrs. Gy. Boda for assistance in the experiments.

[5/1209 Received, 20th June, 1975]

J. Denis, Amer. Chem. J., 1907, 38, 589.
Nguyen Thanh Son, M. Jáky, and L. I. Simándi, in preparation.